General Notice

When using this document, keep the following in mind:

- 1. This document is confidential. By accepting this document you acknowledge that you are bound by the terms set forth in the non-disclosure and confidentiality agreement signed separately and /in the possession of SEGA. If you have not signed such a non-disclosure agreement, please contact SEGA immediately and return this document to SEGA.
- 2. This document may include technical inaccuracies or typographical errors. Changes are periodically made to the information herein; these changes will be incorporated in new versions of the document. SEGA may make improvements and/or changes in the product(s) and/or the program(s) described in this document at any time.
- 3. No one is permitted to reproduce or duplicate, in any form, the whole or part of this document without SEGA'S written permission. Request for copies of this document and for technical information about SEGA products must be made to your authorized SEGA Technical Services representative.
- 4. No license is granted by implication or otherwise under any patents, copyrights, trademarks, or other intellectual property rights of SEGA Enterprises, Ltd., SEGA of America, Inc., or any third party.
- 5. Software, circuitry, and other examples described herein are meant merely to indicate the characteristics and performance of SEGA's products. SEGA assumes no responsibility for any intellectual property claims or other problems that may result from applications based on the examples describe herein.
- 6. It is possible that this document may contain reference to, or information about, SEGA products (development hardware/software) or services that are not provided in countries other than Japan. Such references/information must not be construed to mean that SEGA intends to provide such SEGA products or services in countries other than Japan. Any reference of a SEGA licensed product/program in this document is not intended to state or simply that you can use only SEGA's licensed products/programs. Any functionally equivalent hardware/software can be used instead.
- 7. SEGA will not be held responsible for any damage to the user that may result from accidents or any other reasons during operation of the user's equipment, or programs according to this document.

NOTE: A reader's comment/correction form is provided with this document. Please address comments to:

SEGA of America, Inc., Developer Technical Support (att. Evelyn Merritt) 150 Shoreline Drive, Redwood City, CA 94065

SEGA may use or distribute whatever information you supply in any way it believes appropriate without incurring any obligation to you.



Disc Format Standards Specification Sheet

Ver. 1.0

Doc. # ST-040-R4-051795

READER CORRECTION/COMMENT SHEET

Keep us updated!

If you should come across any incorrect or outdated information while reading through the attached document, or come up with any questions or comments, please let us know so that we can make the required changes in subsequent revisions. Simply fill out all information below and return this form to the Developer Technical Support Manager at the address below. Please make more copies of this form if more space is needed. Thank you.

General Information:	
Your Name	Phone
Document number ST-040-R4-051795	Date
Disc Format Standa	ards Specification Sheet, ver. 1.0
Corrections:	
Chpt. pg. # Correction	
	, ()
Questions/comments:	
2.000,000,000,000	
<u> </u>	
IAThorn	to sand your corrections:
	to send your corrections:
Fax: (415) 802-1717 Attn: Evelyn Merritt	Mail: SEGA OF AMERICA Attn: Evelyn Merritt

Developer Technical Support

Redwood City, CA 94065

150 Shoreline Dr.

Developer Technical Support

REFERENCES

In translating/creating this document, certain technical words and/or phrases were interpreted with the assistance of the technical literature listed below.

- 1. KenKyusha New Japanese-English Dictionary 1974 Edition
- 2. *Nelson's Japanese-English Character Dictionary* 2nd revised version
- 3. Microsoft Computer Dictionary
- 4. *Japanese-English Computer Terms Dictionary*Nichigai Associates
 4th version

TABLE OF CONTENTS

Intro	duction	2
1.0	Disc Format Overview	3
2.0	Physical Disc Format	5
3.0	Logical Disc Format	. 14
4.0	Boot System	. 24
Appe	endix Various Sample Code Listings	. 33

Introduction

This standard specification defines how SEGA SATURN application software is organized on a CD. CD's that do not follow this standard specification will not be recognized as a SEGA SATURN Game-CD. All application software that operate with the SEGA SATURN must conform to this standard specification.

The contents of this specification document provides the necessary information for a programmer to develop SEGA SATURN application software. While standards for the basic physical CD format and the copy protection settings must always be adhered to, compliance with these standards are done automatically through the use of disc mastering software and hardware specified by SEGA as well as the manufacturing processes implemented at SEGA certified disc manufacturers. Therefore, the details of these processes will not be discussed in this document. Accordingly, major problems may surface if non-SEGA approved CD mastering tools are used. Please use SEGA-approved CD mastering tools whenever possible. Please also note that the mass production of SEGA SATURN discs is impossible at non-SEGA certified CD manufacturing sites.



Be sure to use a CD tool specified by SEGA.

Because the CD tool must be approved, please inquire with SEGA before using a CD tool other than those designated by SEGA.



1.0 Disc Format Overview

1.1 Features

The physical format of the SEGA SATURN Game-CD for this game device conforms to the Semi CD-ROM XA standard for this game. As a result, an interleave record that has always been dependent on the application can be recognized as the system, and images and sound can be played concurrently.

"Semi CD-ROM XA": CD-ROM XA with Model 1 track

1.2 Disc Size and Record Ime

Only a 12 cm CD can be produced. To avoid potential problems, the start time of the read out area is restricted to the following ranges.

Start LSN (#0) time: 00:02:00
 End LSN (~#283499) time: ~63:01:74
 Read out area start time: ~63:04:00

The maximum recording time is 63 minutes. Multisession cannot be used.

1.3 Linear Speed and Tack Pitch

To increase the track jump precision and seek speed, the Game-CD linear speed and track pitch are set to the following fixed values.

Linear speed: 1.25 m/secTrack pitch: 1.6 μm

1.4 Disc Format

The disc format conforms to the following standards.

Physical format: Sony and Philips CD standards "Red Book" and

"Yellow Book", as well as "CD-ROM XA."

Logical format : ISO9660MPEG format : ISO11172

1.5 Track Layout

The inner circumference is the CD-ROM area and the outer circumference is the CD-DA area.

1.6 Sector Structure

In addition to the conventional Mode 1, there are Mode 2 Form 1 and Mode 2 Form 2 that have subheaders. Various interleaving records that use file numbers or channel numbers are allowed.

1.7 ISO9660 Conformity

The contents of logical sector numbers 0 to 15 are not specified in the ISO9660 standard. A boot program or protection information can be utilized to enable the CD producer to startup the system. Game-CD startup is enabled by defining this area in the disc format. A startup cartridge is not required. Logical sector numbers starting from 16 conform to ISO9660.



2.0 Physical Disc Format

The physical format conforms to the CD-ROM standard (Yellow Book) and CD-ROM XA standard. Items within these standards that are particularly restricted by SEGA, as well as those required for application development, are described in this section.

2.1 Area Divisions Within a Disc and Organization of Each Area

A disc is divided and organized starting from the innermost track, in the following order:

- 1. Lead-in area
- 2. Program area
- 3. Lead-out area

TOC information is written in the lead-in area in compliance with the CD-ROM XA standard.

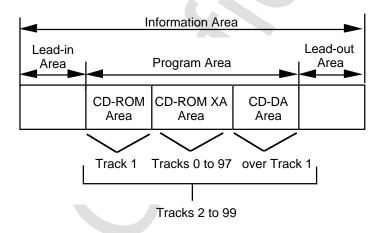


Figure 2.1 Organization of Areas within the Disc

Only 1 track is required for CD-ROM area (Mode 1). At least 1 track is required for the CD-DA area.

2.2 Program Area Track Layout

The disc is configured with a CD-ROM XA track that continues after one CD-ROM track; the CD-DA track continues afterwards. As a result, the program area is divided and arranged in the following order.

- CD-ROM area (Mode 1 track)
- CD-ROM XA area (Mode 2 Form 1 and Form 2 tracks)
- CD-DA area

This prevents the sudden play of the CD-ROM track while playing the CD-DA track on an audio CD player. Also, if this disc is set to the CD-ROM drive that corresponds to Mode 1 track only, the Mode 1 track is placed at the start to prevent any trouble. Therefore, each track must be arranged in the order listed above.

Do not alternate the arrangement of CD-ROM tracks and CD-DA tracks. Also, do not arrange CD-ROM areas and CD-DA areas in reverse order.

Track number

The CD-ROM area track number is 01. The CD-ROM XA area track number can be set from 02 to 98 consecutively. The CD-DA area track number is from 02 when there is no CD-ROM XA area. When there is a CD-ROM XA area, it can be set from the next track number continuously up to 99. Do not arrange track numbers discontinuously. One track must be at least four seconds.



Except for the pause area, the pre gap, and post gap areas, 1 track requires 4 seconds or more.

Pauses between tracks

According to the "Yellow Book," a two second pause (silent interval) must be placed before and after a CD-ROM track, before and after a CD ROM XA area, before each CD-DA track, and after the final CD-DA track. This is so that the end of the prior song is not played while seeking with an audio CD player.

CD-DA tracks

Data of at least one song must be placed in the CD-DA area. When CD-DA data is not required, a warning message like "This CD is a Game-CD. Please play this disc on a dedicated game machine" should be entered. When the audio CD player is turned on, it'll display what CD it is. This message is not required when there is data for at least one song. The user may also play the CD to listen to songs only.



Recording Range of the ProgramArea

	ABS TIME	LSN	FAD
Start frame	00:00:00	-	0
Start sector	00:02:00	0	150
End sector	63:01:74	283499	283647
End frame	63:03:74	-	283799
Lead-out area start time	63:04:00		

• "Start frame, start sector" must be at the times shown above. Values for "End sector, end frame, lead-out area start time" must be at or smaller than the times shown above or at values that are smaller.

Track image diagram when data track is maximized (audio track is minimized)

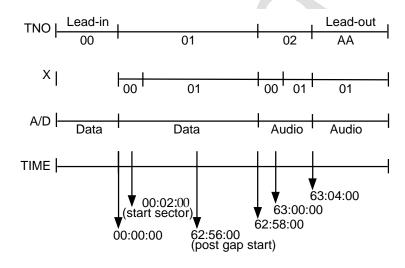


Figure 2.4 Track image when data track is maximized

• The usable data sector is from the start sector up to 1 sector before the post gap begins (about 566 MB.) 9 MB of data sectors are used up for every 1 minute increase of the audio track usage time.

2.3 Disc Position Indicator Key

In addition to the absolute time (Atime) and logical sector number (LSN), the frame address (FAD) is incorporated in order to specify a position on the disc.

- Logical Sector Number (LSN)
 Numbers are continuously assigned in sector (frame) units, with the absolute time 00:02:00 as 0.
- Frame Address (FAD)
 Numbers are continuously assigned in sector (frame) units, with the absolute time 00:00:00 as 0, and corresponds with the absolute time at a ration of 1 to 1.

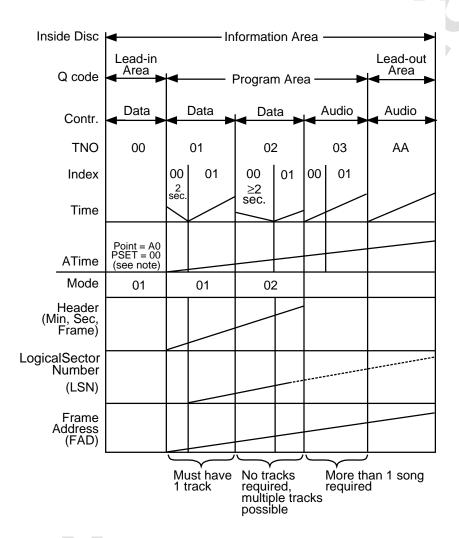
The logical sector number and frame address have the following relationship.

logical sector number = frame address - 150

The frame address acts as a key for accessing the CD block.



Figure 2.4 shows the relationship between the access key and track structure in order to explain the meaning of the frame address.



Note: With the CD-ROM XA standard, PSEC=20H when POINT=A0H; however, with the Semi CD-ROM XA standard, PSEC=00H.

Figure 2.4 General Game-CD Structure

2.4 Sector Structure

Figure 2.5 shows the physical format of the CD-ROM and CD-ROM XA. Game-CD uses three types of sectors: Mode 1, Mode 2 Form 1, and Mode 2 Form 2.

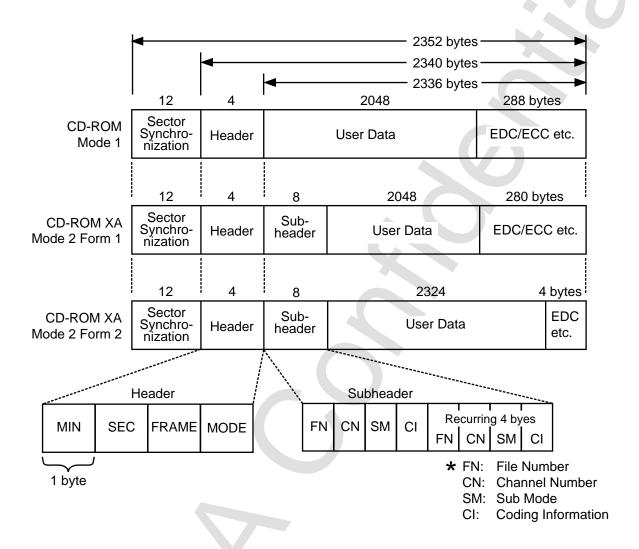


Figure 2.5 CD-ROM and CD-ROM XA Sector Format

Mode 2 format without form specification cannot be used.



2.4.1 Header Field

The header field is composed of the sector address (absolute time) and mode byte. The configuration of the header field is shown in Table 2.2.

A deviation may occur between the ATIME value of the subcode Q channel and sector address inside the header. Therefore, the header value, not the subcode Q channel, should be used when specifying a sector.

Table 2.2 Header Field Layout

Sector Byte #	Value
12	minute
13	second
14	frame
15	mode

2.4.2 Subheader Field

A subheader has 8 bytes. Each byte of the file number, channel number, submode, and coding information (total of 4 bytes) is written twice for data reliability.

(1) File Number

A file number is used to identify sectors belonging to one file which can be interleaved with another file and recorded. The file number of each sector of a logical file has the same value at this time. The file number is used for selecting sectors belonging to identical files, as well as eliminating other files.

A list of restrictions according to file number values is shown below.

Table 2.3 File Number Restrictions

File No.	Explanation		
0	Used in the following files or areas:		
	Files continuously being recorded on disc.		
	Directory		
	Other (Path Table, Volume Descriptor)		
	Cannot interleave with other files		
1 to 255	Could be interleaved or continuous (is not clear if interleaved with other files or not.)		
	with other files of flot.)		

(2) Channel Number

The channel number is used to identify sectors belonging to one channel within a file.

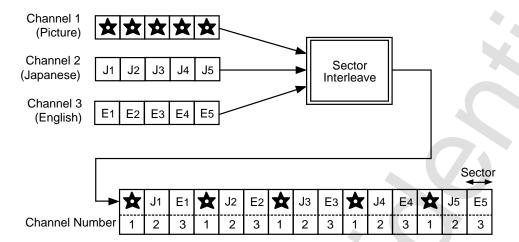


Figure 2.6 Sector Interleave by Channel Number

(3) Submode

Submodes are used in synchronization, ending files or records, and for sector assignments in the system. The submode byte configuration is listed in Table 2.4.

Table 2.4 Submode Bit Configuration

Bit No.	Bit Name	Abbreviated Value	
7	End of File (EOF)	0	
6	Real Time Sector (RT)	ŏ	
5	Form (F)		
4	Trigger (T) 0		
3	Data (D) 1		
2	Audio (A) 0		
1	Video (V) 0		
0	End of Record (EOR)	0	

End of File (EOF): Only the last sector of a file is set to 1.

Other sectors are set to 0.

Real Time Sector (RT): When this bit is 1, processing must be done

without interrupting the actual time process of

CD-ROM XA.

Form (F): Indicates recording has been performed per Form-1

at 0 and Form-2 at 1.

Trigger (T): Used for synchronization in applications

with various coding information.



Data (D): Set to 1 for sector data related to the program.

When this bit is 1, the Form bit must be 0.

Audio (A): The audio sector is set to 1.

When this bit is 1, the Form bit is also set to 1.

Video (V): The video sector is set for 1.

End of Record (EOR): 1 is set when the last sector of a logical record is

reached.

When bits 1, 2, and 3 (Video, Audio, Data) are used simultaneously, only one can be set to 1. In addition, either bit 1, 2, or 3 must be set to 1 for all sectors, excluding the empty sector.

(4) Coding Information

The coding information byte defines the details of the sector data type. This is not defined in GAME-CD.

3.0 Logical Disc Format

3.1 Overview

The CD-ROM area and CD-ROM XA area are comprised of a system area and a data area. To describe the disc volume/file structure, a volume descriptor set, directory, and path table are recorded at the start of the data area (Figure 3.1).

The system area, volume descriptor set, root directory, and path table must be recorded on the Mode 1 track.

LSN	0	16
FAD	150	166
ATIME	00:02:00	00:02:16

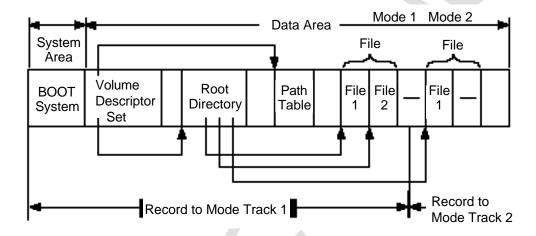


Figure 3.1 Overview of CD-ROM and CD-ROM XAreas



3.2 Volume / File Structure

- Overview
 - The volume/file structure conforms to the ISO9660. Information is added to the directory record system area.
- Abbreviations Express Types of Data The following abbreviations are used for the volume/file structure.

Table 3.1 Abbreviations of Data Tipes

Abbrev.	Name	Description	
N	Numeric Value	8 bit binary number	
NL	Least Significant Byte First	LSBF notation 16/32 bit binary numeric value Ex: recorded as hexadecimal 1234 → 34 12	
NM	Most Significant Byte First	MSBF notation 16/32 bit binary numeric value. Ex: recorded as hexadecimal 1234 → 12 34	
NB	Both-type orders	LSBF notation + MSBF notation Ex: recorded as hexadecimal 1234 → 34 12 12 34	
ND	Any digit from ZERO-NINE	Numeric value in decimal notation	
А	A-characters	ASCII character string (20-22/25-3F/41-5A/5F)	
D	D-characters	Directory character string (30-3F/41-5A/5F)	
DS	D-characters, SEPARATOR 1, SEPARATOR 2	D-characters + ".; " (2E/3B)	
DE	Directory Entry	Directory Entry Format	
A1	A1-characters	A-characters + Kanji	
D1	D1-characters	D-characters + Kanji	
D1S	D1-characters, SEPARATOR 1, SEPARATOR 2	D1-characters + ".; " (2E/3B)	
00	Zero fill	Not used. Fill the reserve areas, etc., with (00)	

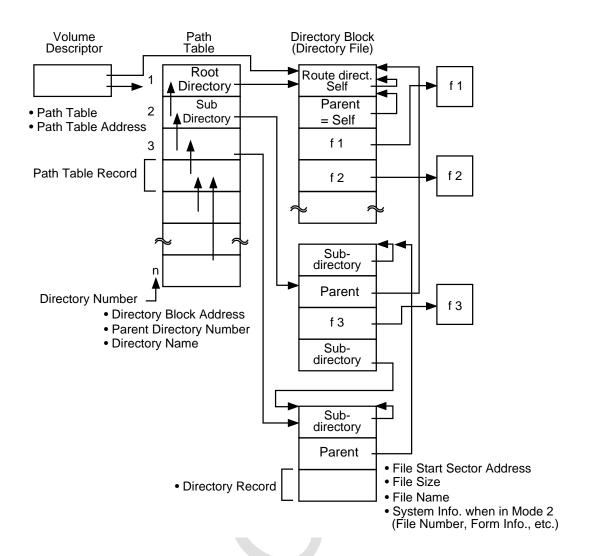


Figure 3.2 CD-ROM (ISO9660) Data Configuration for File Management

• Volume Descriptor: Arranged from the start of the data area. Fixed length

by type.

• Path Table: Set of Path Table Records.

Path Table size and address are recorded in the volume

descriptor.

• Path Table Record: Corresponds to one directory (root, sub).

The record position is the directory number (1 to n).

Directory information is described in the directory block.

• Directory Block: Set of Directory Records.

A directory block is considered as one file (directory file.)
The size of the directory block is recorded in the directory

record file size of the block start (size of own directory file.)

• Directory Record: Corresponds to one file (including directory.)



3.2.1 Volume Descriptor Set

The volume descriptor set is a group of volume descriptors recorded in a sector from logical sector number 16. The following are the five types of volume descriptors. The volume section descriptors are not used.

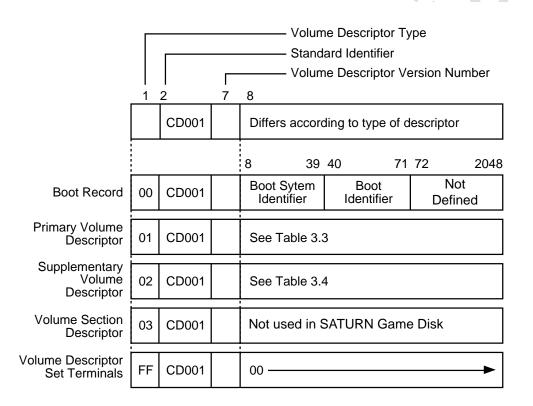


Figure 3.3 Volume Descriptors

1. Boot Record

Table 3.2 Boot Record Configurations

Byte Position	Туре	Field Name	Description
1 2- 6 7 8- 39 40- 71 71- 2048	Z Z A A	Volume Descriptor Type Standard Identifier Volume Descriptor Version Boot System Identifier Boot Identifier Boot System Use	Volume descriptor type "CD001" Version number Boot system identifier Boot identifer Not defined



In a normal Game-CD, the primary volume descriptor and volume descriptor set terminal are each recorded by 1 sector. These two sectors must be recorded.



The supplementary volume descriptor and boot record should be used after usage method is well understood.

2. Primary Volume Descriptor

A volume descriptor set contains one primary volume descriptor, which describes volume attributes, root directory position, positions of path tables set, and others. Table 3.3 lists the details of a primary volume descriptor structure.

Table 3.3 Primary Volume Descriptor Structure

Byte Position	Туре	Field Name	Description
1	N	Volume Descriptor Type	Volume Descriptor Type = 01
2~6		Standard Identifier	"CD001"
7	N	Volume Descriptor Version Number	
8	00	Unused Field ·	
9~40	Α	System Identifier	System using LSN 0~15
41~72	D	Volume Identifier	Volume Name
73~80	00	Unused Field	
81~88	NB	Volume Space Size	
89~120	00	Unused Field	
121~124	NB	Volume Set Size	Volume no. = 1 when in multi- volume
125~128	NB	Volume Sequence Number	Ordinal number of volume logical block length when in mulit-volume
129~132	NB	Logical Block Size	
133~140	NB	Path Table Size	Bite number of total path table
141~144	NL	Occurrence of	LSBF listed Path Table position
		Type L Path Table location	·
145~148	NL	Optional Occurrence of	Spare
		Type L Path Table location	·
149~152	NM	Occurrence of	MSBF listed Path Table position
		Type M Path Table location	
153~156	NM	Optional Occurrence of	Spare
		Type M Path Table location	
157~190	DE	Directory Record for Root Directory	
191~318	D	Volume Set Identifier	General name when in multi-
			volume
319~446	A	Publisher Identifier	
447~574	Α	Data Preparer Identifier	Data Editor Identifier
575~702	A	Application Identifier	Identification related to data usage method
703~739	DS	Copyright File Identifier	Abstract file name
740~776	DS	Abstract File Identifier	
777~813	DS	Bibliographic File Identifier	Number of book
814~830	ND	Volume Creation Date and Time	
831~847	ND	Volume Modification Date & Time	
848~864	ND	Volume Expiration Date & Time	
865~881	ND	Volume Effective Date & Time	
882	N	File Structure Version	Number of file configuration
883	00	Reserved for future standardization	
884~1395		Application Use	Conforms to CD-ROM XA
1396~2048		Reserved for future standardization	specification
1000~2040		Treserved for future standardization	

The areas below are defined as disc labels with the CD-ROM XA standard.

Table 3.4 CD-ROM XADisc Labels

Byte Position	Type	Field Name	Remarks
1025 - 1032		Identifying Signature	"CD-XA001"
1033 - 1034		CD-ROM XA Flags	Reserved area
1035 - 1042	D	Startup Directory	Start up directory name
1043 - 1050	00	Reserved	Reserved area



3. Supplementary Volume Descriptor

A volume descriptor set contains any number of supplementary volume descriptors. The supplementary volume descriptor describes volume attributes, root directory position, positions of path table set, and others. When using Japanese, identifiers such as the volume name and publisher identifier are recorded in the supplementary volume descriptor. Table 3.5 lists the details of a supplementary volume descriptor.

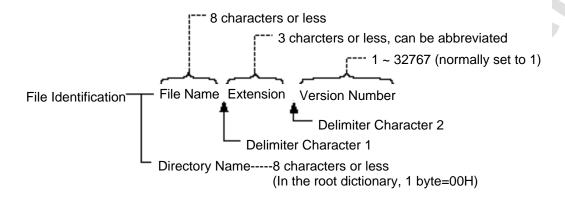
Table 3.5 Supplementary Volume Descriptor Structure

Byte Position	Type	Field Name	Description
1	N	Volume Descriptor Type	
2~6		Standard Identifier	"CD001"
7	N	Volume Descriptor Version	Number of version
8		Volume Flag	
9~40	A1	System Identifier	Using LSN 0~15
41~72	D1	Volume Identifier	Volume name
73~80	00	Unused Field	
81~88	NB	Volume Space Size	The number of sectors for total volume.
89~120	00	Unused Field	
121~124	NB	Volume Set Size	Volume = 1, when multi-volume
125~128	NB	Volume Sequence Number	Volume ordinal number when multi-volume.
129~132	NB	Logical Block Size	Logical block length
133~140	NB	Path Table Size	Total number of path table bytes
141~144	NL	Occurrence of	LSBF listed Path Table position
		Type L Path Table location	
145~148	NL	Optional Occurrence of	
		Type L Path Table location	
149~152	NM	Location of Occurrence of	MSBF listed Path Table position
		Type M Path Table location	
153~156	NM	Location of Optional Occurrence of	Spare
		Type M Path Table location	
157~190	DE	Directory Record for Root Directory	
191~318	D1	Volume Set Identifier	General name when multivolume
319~446	A1	Publisher Identifier	
447~574	A1	Data Preparer Identifier	Data editor identifier
575~702	A1	Application Identifier	Identification related to the data
			usage method.
703~739	D1S	Copyright File Identifier	Copyright File Name
740~776	D1S	Abstract File Identifier	Extra at (Summary) file name
777~813	D1S	Bibliographic File Identifier	`
814~830	ND	Volume Creation Date and Time	
831~847	ND	Volume Modification Date & Time	
848~864	ND	Volume Expiration Date & Time	
865~881	ND	Volume Effective Date & Time	
882	N	File Structure Version Number	Number of version
883	00	Reserved for future standardization	
884~1395		Application Use	Not prescribed
1396~2048		Reserved for future standardization	

3.2.2 Directory

The directory is recorded as one file composed of a number of directory records. Each directory record is identified exclusively within the same directory through file identification.

File identification displays the filename or directory name and stores them as follows.



• Directory Record Structure

Table 3.6 Directory Records

Byte Position	Туре	Field Name
1	N	Length of Directory Record
2 3 - 10	N	Extended Attribute Record Length
3 - 10	NB	Location of Extent (LSN)
11 - 18	NB	Data Length
19 - 25	N	Recording Date and Time
26		File Flags
27	l N	File Unit Size
28	N	Interleave Gap Size
29 - 32	NB	Volume Sequence Number
33	N	Length of File Indicator
34 - (33+	D1S	File Identifier:
LEN_FI)		 File Name, Extension, Version Number
_ /		Directory Name
34+LEN FI	00	Padding Field
		System Use
		-y



• Format of Recorded Date and Time

Table 3.7 Format of Recording Date andime

Relative Byte Position	Туре	Field Name
1 2 3 4 5 6 7	Z Z Z Z Z Z Z	Number of years since 1900. Month of the year from 1 to 12. Day of the month from 1 to 31. Hour of the day from 0 to 23. Minute of the hour from 0 to 59. Second of the minute from 0 to 59. Offset from Greenwich Mean Time in number of 15 minute intervals from -48 (west) to +52 (east).

• File Flag

Table 3.8 File Flag

Bit Position	Field Name	Remarks
0	Existence	
	Directory	
2	Associated File	(=0)
3	Record	(extend attribute record structure file)
4	Protection	File (=0)
5	Reserved	
6	Reserved	
7	Multi-Extent	File (=0)

• File Identification

Filename or directory name is stored according to the value of the File Flag Directory bit (bit 1).

Directory bit = 0: Specifies identification information for file.

Table 3.9 File Identification

Directory bit value	Format	Explanation
0	File name. Extension; Version number Example: aaaaaaaa.bbb; xxxxxx	File name: 8 characters or less Extension: 3 characters or less (can be omitted) Version number: Normally set to 1
1	Directory name	Directory name: 8 characters or less In the root directory, 1 byte is 00H.

The length of the file identification is an even number; 1 byte (00H) is filled in.

System Information Extensions for ISO9660 Standard are shown in the tables below.

Table 3.10 System Information

Byte Position	Туре	Field Name	Remarks
1 - 4	NM	Owner ID	(or Group ID)
5 - 6		Attributes	Attribute bit
7		Signature byte 1	"X" (\$58)
8		Signature byte 2	"A" (\$41)
9	N	File Number	, ,
10 - 14	00	Reserved	Reserved Area

• Attribute bits

Table 3.11 Attribute bits

Bit		
Position	Field Name	Description
0	Owner Read	
1	Reserved	
2	Owner execute	
3	Reserved	
4	Group read	
4 5	Reserved	
6	Group execute	
7	Reserved	
8	World read	
9	Reserved	
10	World execute	
11	File contains Form 1 sectors	Includes Form 1 sector
12	File contains Form 2 sectors	Includes Form 2 sector
13	File contains interleaved sector	Includes interleave sector
14	CD-DA file	CD-DA file
15	Directory	Directory file

3.2 (3) Path Table

A path table record is recorded for each directory except for modification of a root directory. Path table records are assigned numbers starting from 1, and the first record represents the root directory. The table below details the Path Table Record.

Table 3.12 Path Table Records

Byte Position	Туре	Field Name	Remarks
1	N	Length of Directory Identifier	Length of Directory Name
2	N	Extended Attribute Record Length	
3 – 6 7 – 8	N	Location of Extent	LSN of start extent
7 – 8	N	Parent Directory Number	Parent Directory Entry Number
9 – (8+ LEN_DI)	D1	Directory Identifier	Directory Name
9+LEN_DI	00	Padding Field	Only when Directory Name is an odd number.



3.3 User File

The user file is arranged in the data area. A single file is not necessarily organized continuously, as it is generally interleaved. The Mode 2 sector mixes Form 1 and Form 2, and all sectors are converted to 2048 bytes. For convenience, the Mode 1 sector is handled in form as a Form 1 sector with a 0 subheader. Form 2 sector data must be in 2324 byte units, fractional bytes are not permitted.

3.4 Other Items

- Directory Structure
 The SEGA SATURN Game-CD supports a sub-directory structure as well.
- 2. Multi-Volume Not supported.

4.0 Boot System

This material provides rules that must be followed when application software uses the boot system. CDs that do not follow these standards are not recognized as a SATURN Game-CD. All application software run by the SATURN must follow these standards.

This material is an extract of the disc format standard specification, and only particularly important information is listed. Be sure to read the contents of the disc Format Standard Specification as well.



4.1 System Area

The system area is placed at the beginning of the CD-ROM. System information used during application start-up is written in the system area.

The system information and the initial program must be placed continuously within the system area as the IP. The IP consists of the boot code and application initial program (AIP). The boot code includes ID data, such as the game name, and security code. Code such as the initial program is contained in the AIP.

Table 4.1 IP Structure

Structure		Size	Remarks	
		System ID	100H	Game title, product no., version, etc.
ΙP	Boot Code	Security Code	D00H	Security code
		Area Code Group	20H ~ 100H	Area code group
	Application Initial Program		20 ~ 71E0H	Initial program, file system, etc.

4.2 System ID

This data is placed at the start of the system area.




Figure 4.1 System ID Structure

4.3 Description of the System ID

Basic Information

Usable Characters

All of the characters that can be used within the System ID are ASCII code English alphanumeric characters. However, "./-:" can be used depending on the item. All upper case and lower case characters can be used if nothing is specified.

Entering Data

- Characters are left justified unless otherwise specified. No space is inserted at the beginning.
- All empty areas are filled in with the ASCII "space" character code 20H unless otherwise specified.

Expression definition: " Δ " and/or spaces in the following descriptors are considered to be ASCII code 20H.

Other Rules

RESERVED areas must be filled in with 00H.

Description of Each Item

Hardware Identifier (Start address: 00H)

Definition: Unique ID for hardware.

Usable characters: Only upper case English characters.

Number of characters: 16 characters

Entry rules: "SEGAΔSEGASATURNΔ" must be entered.

Maker ID (Start address: 10H)

Definition: Enter the maker ID specified by SEGA. Usable characters: English alphanumeric characters only.

Number of characters: 16 characters.

Entry rules:

For SEGA brand: Fixed at 16 characters of "SEGA∆ENTERPRISES"

For 3rd party brand: "SEGAATPAKAISHA-A" 16 characters

Unique company code given to all third parties is entered in

KAISHA-A.

Example: "SEGAΔΤΡΔΤ-999ΔΔΔ"

Standard: The underlined part above is entered as

left justified, the remainder is filled in with spaces and must be 16 characters in total.

Product Number (Start address: 20H)

Definition: Enter the SEGA specified product number. Usable characters: English alphanumeric characters only.

Number of characters: 10 characters.

Entry rules: A blank area is filled in with spaces. Entry example: SEGA brand title: "GS-9099 $\Delta\Delta\Delta$ "

Third party title: "**T-99901G** $\Delta\Delta$ "



Version (Start address: 2AH)

Definition: Enter the application version.

Upper case "V", numbers, and "." (period). Usable characters:

Number of characters: 6 characters

Entry rules: Must start with "v" followed by a 1 digit number, followed

by a ".", and 3 digit numbers.

The final release is **V1.000**

For a sample disc: "V0.801" Entry example:

For a master disc: "V1.000"

Release Date (Start address: 30H)

Definition: Enter the creation date of the master disc (write-once disc)

Usable characters: Only numbers. Number of characters: 8 characters

Must enter all 4 digits of the year; 2 digits of both the month Entry rules:

and date.

Entry sample: "19940912" (September 12, 1994)

Device Information (Start address: 38H)

Definition: Enter device information. For a CD, enter the page number

and the set number it belongs to.

English alphanumeric characters as well as "/" and "-" Usable characters:

Number of characters: 8 characters

Entry rules: A blank area is filled in with a space. CD set of 1, 1st CD: "CD-1/1 $\Delta\Delta$ " Entry sample: CD set of 3, 2nd CD: "CD-2/3 $\Delta\Delta$ "

Compatible Area Symbol (Start address: 40H)

Definition: Enter the area symbol of the region where the application is

to operate.

Usable characters: Only the upper case English alphabets specified below in the

character list.

Number of characters: 10 characters

May enter multiple characters. Area symbols are entered Entry rules:

closely, without spaces and commas in between. A blank

area is filled in with a space.

Enter:

List of Area Symbols

"Ј" "T"

Asia NTSC (Taiwan, Philippines, Korea)

North America (U. S., Canada, Central

South America (Brazil)) **"U**"

Europe PAL, East Asia PAL,

Central South America PAL $^{"}E''$ Entry sample: For applications that run in Japan, Taiwan, Philippines, and

Korea (do not run in other regions): "JTΔΔΔΔΔΔΔΔ"

Note: The area code that corresponds with the region entered here must be entered in the area

code group. (See "4.5 Area Code")

Supplement: Hardware has "area symbols" information that differ

according to the sales region. The application starts only when the "area symbol," "area symbol within the corresponding area symbol," and "area code" match.

Compatible Peripheral (Start address: 50H)

Definition: Enter information of fully compatible input peripherals.

Usable characters: English alphanumeric characters only.

Number of characters: 16 characters

Entry rules: May enter multiple characters. Characters are not required

to be in order. Characters are entered closely, with no spaces and commas inserted in between. A blank area is filled in

with a space.

• List of Characters

Control Pad

Analog Controller

Mouse

Keyboard

Steering Controller

Multitap

""A"

"A"

"K"

"K"

"T"

Entry sample: For applications that support the standard joy pad and

mouse: "JMΔΔΔΔΔΔΔΔΔΔΔΔΔ"

Supplement: Plans to increase characters as the peripherals increase.

See section **2.3 Peripheral Compatibility** in the **SEGA SATURN Software Development Standards** document (ST-151-R3) for more details.

Game Title (Start address: 60H)

Definition: Enter the title of the game.

Usable characters: The game title uses English alphanumeric characters only.

A space can be inserted in the game title. "/-:" can be used as a delimiter between titles when more than one title is

listed.

Number of characters: 112 characters

Entry rules: Titles can be multiple listed when names differ by sales area.

There are no detailed rules for multiple entries, but all entries allow titles to be distinguished easily by looking at the information part. A blank area is filled in with a space.

Entry sample: When there are multiple titles:

1) "TITLE1/TITLE2/TITLE3 $\Delta\Delta\Delta\Delta\Delta$ "

2) "J:TITLE1ΔΔU:TITLE2ΔΔΔΔΔΔΔ"



IP SIZE (Start address: E0H)

Definition: Specifies the size (byte number) of the Initial Program (IP).

Size: 4 bytes.

Rules: AIP is placed immediately after the boot code, creating a

single file, and the size of the file is specified. Parameters

must be all long-word aligned (multiples of 4H).

Range: 1000 ~ 8000H

STACK-M (Start address: E8H)

Definition: Master-SH2 stack pointer address.

Default (0 specified) 6001000H ~ 6001FFFH becomes the stack area.

Rules: Parameters are all long-word aligned (multiples of 4H).

STACK-S (Start address: ECH)

Definition: Slave-SH2 stack pointer address.

Default (0 specified) 6000D00H ~ 6000FFFH becomes the stack area.

Rules: Parameters are all long-word aligned (multiples of 4H).

1st READ ADDRESS (Start address: F0H)

Definition: Transfer destination address of files transferred to the

WORK-RAM by the boot system while the SEGA logo is

being displayed.

Rules: Transfer is not performed when 0H.

The file identifier [2] file is transferred when the data is transfered from a CD. Parameters must all be aligned in

long-word (multiples of 4H).

Range: Larger than (60020000H+IP SIZE), smaller than (6100000-4)

Supplement: See item "4.7 Application Initial Program and 1st READ

FILE."

1st READ SIZE (Start address: F4H)

Definition: Ignored for CDs.

Rules: Parameters are all long-word aligned (multiples of 4H).

4.4 Security Code

The security code is placed immediately after the SYSTEM ID. Because the code is provided in object code form from SEGA, IT MUST BE USED AS-IS WITHOUT MODIFICATION. Content of the security code includes data, and programs displaying the SEGA license information. Because an application that does not have the correct security code is not recognized as a SEGA SATURN CD, the game will not launch.

The filename of the security code found in the SEGA SATURN software Library is underlined below.

\SATURN\SEGALIB\LIB\SYS_SEC.OBJ

4.5 Area Codes

Area codes are placed immediately after the security code. The code is provided in object code form from SEGA, and it must be used without modification. There are eight types of area codes for each of the hardware sales areas, but area codes corresponding to the SYSTEM ID "compatible area symbols" must be entered. The entry order for "compatible area symbols" and "area codes" do not have to match when there are multiple listings.

The sizes of the various area codes are the same, enabling them to be easily changed. A common disc can be created by linking multiple area codes. (See samples in the appendix.)

An area code supplied filename within the directory after the software library disc is installed is underlined below.

\SATURN\SEGALIB\LIB\SYS_ARE?.OBJ

- ; ? is the same character as the compatible area
- ; 4 types exist

The relationship of the corresponding area symbol with the hardware sales region and area codes are as follows.

Table 4.3 Area Code and Area Symbol Relation

Area	Hardware Sales Region	Area Code Filename
J	Japan	SYS_AREJ.OBJ
Т	Asia NTSC Region	SYS_ARET.OBJ
U	North America	SYS_AREU.OBJ
E	Europe PAL, East Asia PAL, Central South America PAL	SYS_AREE.OBJ



4.6 Application Initial Program

This program is executed immediately after the area code is executed by placing it after the area code group. The program then advances under the control of the application.

4.7 Application Initial Program and 1st Read File

Both are systems in which the boot ROM automatically transfers files from the CD-ROM. By using this at the time of startup, a specified file can be transferred without programming by application.

1st Read File

While the SEGA logo license is displayed (while executing the security code), the file read by the boot system (file identifier [2]) is called the 1st Read File. Display of the SEGA logo license continues until reading of the 1st Read File has ended. Consequently, the display time of the SEGA logo license screen increases as the size of the transfer file increases. The minimum display time is 2 seconds; the maximum is 3.5 seconds.

When the 1st Read Address is set, the 1st Read File is read but not executed. This may not be specified, but to use time during SEGA Logo License display effectively, its use is recommended.

Application Initial Program

By placing the file system within the program, access to the CD can be easily achieved thereafter in file units. By skillfully using both, an efficient application can be created.

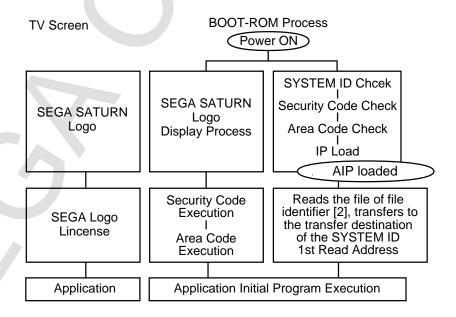


Figure 4.1 Overview from when the power is turned on

4.8 IP Creation Method

• SYS ID.SRC

This is an assembler source program for SYSTEM ID creation. Change according to the application. (See "4.3 SYSTEM ID Description") Be sure to place at the start of the program.

The file below is a sample source program: \SATURN\SEGASMP\SYS\SYS_ID.SRC

• SYS_SEC.OBJ

Security code object file. (See "4.4 Security Code") Link and build as is.

• SYS_ARE?.OBJ

Area code object file. (See "4.5 Area Code") Link and build as is.

The files above are linked in the order of SYS_ID.OBJ, SYS_SEC.OBJ, SYS_ARE?.OBJ . . ., to create SYS_IP.BIN. Please place this file in the CD system area.

IP Placement

The IP size can be created within a range of the minimum sector and the maximum 16 sectors. If the required IP size is 8 sectors or less, multiple IPs can be recorded in order to improve reliability. Make sure that each IP is at the starting sector boundary. This increases the chances of startup even if a failure occurs when reading the first sector.



APPENDIX Various Sample Code Listings

```
; smp id0.src - System ID for SEGA
                                   (Ver. 1994-11-11)
SECTION SYSID, CODE, ALIGN=4
    .SDATA "SEGA SEGASATURN "
                           ;00: hardware identifier (cannot change)
    .SDATA "SEGA ENTERPRISES " ;10: maker ID
    .SDATA "99999999 V1.000 " ;20: product number, version
                          ;30: release date, device information
    .SDATA "19941122CD-1/1
    .SDATA "JTUE
                           ;40: compatible area symbol
                         " ;50: compatible peripheral
    .SDATA "J
    .SDATA "GAME TITLE
                          ;60: game title
                           ;70:
    .SDATA
    .SDATA "
                           ;80:
                            ;90:
    .SDATA
    .SDATA
                            ;A0:
    .SDATA "
                           ;B0:
    .SDATA "
                            ;C0:
    .DATA.L H'00000000, H'00000000, H'00000000, H'00000000
    .DATA.L H'00001000, H'00000000, H'00000000, H'00000000
                                                 ;E0:
    .DATA.L H'06010000, H'00000000, H'00000000, H'00000000
    .END
;====== End of file
                   ______
```

```
smp_id1.src - System ID for 3rd Party
                                       (Ver. 1994-11-11)
.SECTION SYSID, CODE, ALIGN=4
    .SDATA
           "SEGA SEGASATURN
                           ;00: hardware identifier (cannot change)
           "SEGA TP KAISHA-A "
                           ;10: maker ID
    .SDATA
           "99999999 V1.000 "
                           ;20: product number, version
    .SDATA
                           ;30: release date, device information
    .SDATA
           "19941122CD-1/1
    .SDATA
           "JTUE
                           ;40: compatible area symbol
    .SDATA
           ۳,Ţ
                           ;50: compatible peripheral
                           ;60: game title
    .SDATA
           "GAME TITLE
                           ;70:
    .SDATA
                           ;80:
    .SDATA
                           ;90:
    .SDATA
    .SDATA
                           ;A0:
                           ;B0:
    .SDATA
                           ;C0:
    .SDATA
    .DATA.L H'00000000, H'00000000, H'00000000, H'00000000
                                                ;D0:
    .DATA.L H'00001000, H'00000000, H'00000000, H'00000000
                                                ;E0:
    .DATA.L H'06010000, H'00000000, H'00000000, H'00000000
                                                ;F0:
    .END
       ;======
- SH Linkage Subcommand File for IP
  smpsys. lnk
                                         (Ver. 1994-11-11)
Input sys_id.obj
Input .. \ .. \segalib\lib\sys_sec.obj
Input .. \ .. \segalib\lib\sys_arej.obj
Input .. \ .. \segalib\lib\sys_aret.obj
     .. \ .. \segalib\lib\sys_areu.obj
Input
     .. \ .. \segalib\lib\sys_aree.obj
Input
Input .. \ .. \segalib\lib\sys_init.obj
Input smpsys.obj
STart SYSID (06002000)
Output sys_ip.abs
Print sys_ip.map
EXIT
        End of file
;======
                  ______
```



```
; sample0.scr - CD-ROM
                                  (Ver. 1994-11-11)
; Note: CD-ROM (MODE1 + CD-DA) Disc Sample Script.
; Use Ver. 3.10 or later for versions VCDPRE and VCDBUILD.
; R: Required
; 0:
     Optional
; NC: No change, cannot change parameters (Please use without changing)
; CP: Can change parameters
; --: No parameters
; A command name heads the beginning of each line. Please use unchanged.
dirsmpdisc .\sample\
Disc
           sample0. DSK
                                                                   CP
                                                         ; R
Session
           CDROM
                                                         ; R
                                                               NC
LeadIn
                                                         ; R
           MODE1
                                                               NC
EndLeadIn
                                                         ; R
           [dirsmpdisc]sys_ip.bin
SystemArea
                                                         ; R
                                                                   CP
Track
           MODE1
                                                         ; R
                                                               NC
                              ISO9660 sample0.PVD
    Volume
                                                         ; R
                                                                   CP
    PrimaryVolume
                              00:02:16
                                                         ; R
                                                                NC
    SystemIdentifier
                              "SEGA SEGASATURN"
                                                         ; R
                                                                NC
    VolumeIdentifier
                              "SAMPLE_GAME_TITLE"
                                                                   CP
                                                         ; R
    VolumeSetIdentifier
                               "SAMPLE_GAME_TITLE"
                                                         ; R
                                                                   CP
    PublisherIdentifier
                              "SEGA ENTERPRISES, LTD."
                                                         ; R
                                                                   CP
    DataPreparerIdentifier
                              "SEGA ENTERPRISES, LTD."
                                                         ; R
                                                                   CP
                               "SMP_CPY.TXT"
    CopyrightFileIdentifier
                                                         ; R
                                                                   CP
    AbstractFileIdentifier
                                                         ; R
                              "SMP_ABS.TXT"
                                                                   CP
                                                         ; R
    BibliographicFileIdentifier "SMP_BIB.TXT"
                                                                   CP
    VolumeCreationDate
                         22/11/1994 00:01:02:00:36
                                                         ;
                                                              0
                                                                   CP
    VolumeModificationDate 22/11/1994 00:01:02:00:36
                                                              0
                                                                   CP
    EndPrimaryVolume
                                                         ; R
    EndVolume
                                                         ; R
    File
                  SMP_CPY.TXT
                                                                   CP
                                                         ; R
    FileSource
                  [dirsmpdisc] smp_cpy.txt
                                                         ; R
                                                                   CP
    EndFileSource
                                                         ; R
    EndFile
                                                         ; R
                  SMP_ABS.TXT
                                                                   CP
    File
                                                         ; R
    FileSource
                  [dirsmpdisc]smp_abs.txt
                                                         ; R
                                                                   CP
    EndFileSource
                                                         ; R
    EndFile
                                                         ; R
    File
                  SMP BIB.TXT
                                                         ; R
                                                                   CP
    FileSource
                  [dirsmpdisc]smp_bib.txt
                                                         ; R
                                                                   CP
    EndFileSource
                                                         ; R
```

```
EndFile
                                                       ; R
    File
                FILEO.BIN
                                                           0
                                                                CP
                 [dirsmpdisc] file0.bin
    FileSource
                                                           0
    EndFileSource
                                                           Ο
    EndFile
                                                           0
       File ~ EndFile
                                                                CP
                                                       ; R
    PostGap
                150
                                                              NC
                                                       ; R
EndTrack
Track
                 CDDA
                                                              NC
                                                       ; R
                 150
                                                              NC
    Pause
                                                       ; R
                 [dirsmpdisc] sound0.da
    FileSource
                                                               CP
                                                       ; R
    EndFileSource
                                                       ; R
EndTrack
                                                       ; R
    Track ~ EndTrack
;
                                                               CP
                                                       ; R
LeadOut
          CDDA
                                                              NC
          500
Empty
                                                       ; R
                                                              NC
EndLeadOut
                                                       ; R
EndSession
                                                       ; R
EndDisc
                                                       ; R
;====== End of file
                       -----
```



```
; sample1.scr - CD-ROM XA
                                  (Ver. 1994-11-11)
; Note: CD-ROM XA (MODE1 + MODE2 + CD-DA) Disc Sample Script.
; Use Ver. 3.10 or later for versions VCDPRE and VCDBUILD.
; R:
     Required
; 0:
     Optional
; NC: No change, cannot change parameters (Please user without changing)
; CP: Can change parameters
 --: No parameters
; A command name heads the beginning of each line. Please use unchanged.
dirsmpdisc .\sample\
Define
                                                                   CP
Disc
           sample1. DSK
                                                         ; R
                                                                   CP
                                                         ; R
Session
           SEMIXA
                                                                 NC
LeadIn
           MODE1
                                                         ; R
EndLeadIn
                                                         ; R
           [dirsmpdisc]sys_ip.bin
                                                                   CP
SystemArea
                                                         ; R
           MODE1
Track
                                                         ; R
                                                                 NC
    Volume
                              ISO9660 sample1.PVD
                                                         ; R
                                                                   CP
                              00:02:16
    PrimaryVolume
                                                         ; R
                                                                 NC
    SystemIdentifier
                              "SEGA SEGASATURN"
                                                         ; R
                                                                 NC
    VolumeIdentifier
                               "SAMPLE GAME TITLE"
                                                         ; R
                                                                   CP
    VolumeSetIdentifier
                              "SAMPLE_GAME_TITLE"
                                                         ; R
                                                                   CP
                              "SEGA ENTERPRISES, LTD."
    PublisherIdentifier
                                                         ; R
                                                                   CP
    DataPreparerIdentifier
                              "SEGA ENTERPRISES, LTD."
                                                         ; R
                                                                   CP
    CopyrightFileIdentifier
                              "SMP_CPY.TXT"
                                                         ; R
                                                                   CP
                                                         ; R
    AbstractFileIdentifier
                              "SMP_ABS.TXT"
                                                                   CP
    BibliographicFileIdentifier "SMP_BIB.TXT"
                                                         ; R
                                                                   CP
                         22/11/1994 00:01:02:00:36
    VolumeCreationDate
                                                                   CP
    VolumeModificationDate 22/11/1994 00:01:02:00:36
                                                                   CP
    EndPrimaryVolume
                                                         ; R
    EndVolume
                                                         ; R
    File
                  SMP CPY.TXT
                                                                   CP
                                                         ; R
                  [dirsmpdisc] smp_cpy.txt
    FileSource
                                                         ; R
                                                                   CP
    EndFileSource
                                                         ; R
    EndFile
                                                         ; R
    File
                  SMP_ABS.TXT
                                                                   CP
                                                         ; R
    FileSource
                  [dirsmpdisc]smp_abs.txt
                                                                   CP
                                                         ; R
    EndFileSource
                                                         ; R
    EndFile
                                                         ; R
    File
                  SMP_BIB.TXT
                                                         ; R
                                                                   CP
    FileSource
                  [dirsmpdisc]smp_bib.txt
                                                         ; R
                                                                   CP
    EndFileSource
                                                         ; R
    EndFile
                                                         ; R
```

```
File
                     FILEO.BIN
                                                                      0
                                                                            CP
                     [dirsmpdisc] file0.bin
    FileSource
                                                                      0
    EndFileSource
                                                                      0
    EndFile
                                                                      0
           File ~ EndFile
                     75
                                                                 ; R
    PostGap
                                                                          NC
EndTrack
                                                                 ; R
                     MODE 2
Track
                                                                 ; R
                                                                          NC
                     150
                                                                          NC
    PreGap
                                                                 ; R
  Extent
  FileInterleave
                     1 3
                                                                      0
                                                                            CP
    File
                     INTFILEO.BIN
                                                                            CP
    FileSource
                     [dirsmpdisc] intfile0.bin
                                                                      0
                                                                            CP
    EndFileSource
                                                                      0
    EndFile
                                                                      0
  EndFileInterleave
                                                                      0
  FileInterleave
                                                                      0
                                                                            CP
    File
                     INTFILE1.BIN
                                                                      0
                                                                            CP
    FileSource
                     [dirsmpdisc] intfile1.bin
                                                                      0
                                                                            CP
    EndFileSource
                                                                      0
    EndFile
                                                                      0
  EndFileInterleave
                                                                      0
  FileInterleave
                    1 3
                                                                      0
                                                                            CP
    File
                     INTFILE2.BIN
                                                                      0
                                                                            CP
    FileSource
                     [dirsmpdisc] intfile2.bin
                                                                      0
                                                                            CP
    EndFileSource
                                                                      0
    EndFile
                                                                      0
  EndFileInterleave
                                                                      0
  FileInterleave
                     1 3
                                                                      0
                                                                            CP
                     INTFILE3.BIN
    File
                                                                      0
                                                                            CP
    FileSource
                     [dirsmpdisc] intfile3.bin
                                                                            CP
                                                                      0
    EndFileSource
    EndFile
                                                                      0
  EndFileInterleave
  EndExtent
                                                                 ; R
    PostGap 150
                                                                 ; R
                                                                         NC
EndTrack
                                                                 ; R
Track
                     CDDA
                                                                 ; R
                                                                         NC
                     150
    Pause
                                                                 ; R
                                                                          NC
    FileSource
                     [dirsmpdisc] sound0.da
                                                                 ; R
                                                                            CP
    EndFileSource
                                                                 ; R
EndTrack
                                                                 ; R
```



```
Track ~ EndTrack
                                                                ; R
                                                                      NC
LeadOut
            CDDA
Empty
             500
                                                                ; R
                                                                       NC
EndLeadOut
                                                                ; R
EndSession
                                                                ; R
EndDisc
                                                                ; R
;======
            End of file
```